



# measuring up your new custom-made ergoKids® chair is...

# easy

No two people are the same size and shape. That's a part of what makes us unique.

Mummies aren't the same shape as Daddies and big kids are... well, bigger than little ones.

At Ergochair we know
that we all have different
needs, so we design and
make each and every one
of our kids' chairs to meet
individual and unique requirements.



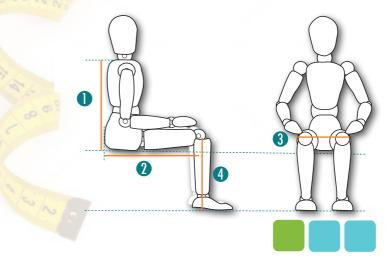
It's easy to create the right chair we just need the right prescription, see our quick guide overleaf



We'll need a few strategic measurements, then we can specify the best possible solution\*.


- Seat to shoulder 2 Buttock to back of knee
- 3 Hip width
  4 Knee to floor

\* Additional dimensions may be required









# You can have whatever you want... literally.

There are almost unlimited variations and options.

Although, that can be a bit overwhelming, so we usually recommend that you pick one of the two main back types and one of the two main seat types and then customise from there.

**Blue** = Essential

White = Optional

# Choose a **Back**

Select either the Standard ErgoKids Back or the V-Trak version

oKids

#### or

of course you can just ask for a custom version to your specification

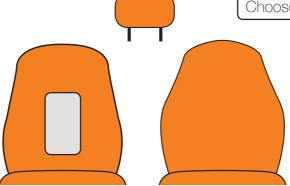
#### Choose Air cell(s)

Select air cell customisation placed exactly where you need them

## Choose a **Seat**

Select either the Standard Sewn Seat or the Contoured Sewn Seat version

or of course you can just ask for a custom version to your specification



Standard ErgoKids V-Trak Back

## Choose a **Head** or **Neck Support**

Choose from the Neck Roll, Head Rest or Neck Curve

#### or

if you're opting for the V-Trak back then you can choose from the 3 types of pads



There are 7 different types to choose from

# Choose **Foam** Enhancements

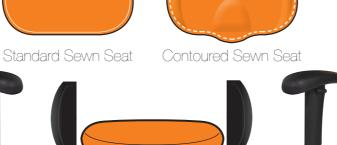
Extra Memory Foam or individually sculpted contouring

## Choose a **Lock**

Do you need a movement lock? 2 options

## Choose a **Base**

Select from the standard black or alluminium



# Choose a **Bolster**

For extra support if needed. 4 options

#### Choose a Gas Lift

To determine the seat height range. There are 4 variations

#### Choose a **Footrest**

For extra support if needed

# **Choose Castors**

To best suit your floor type



